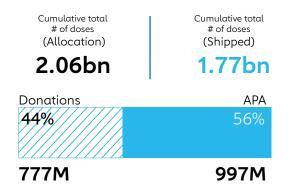
# COVAX DATA BRIEF



# **ALLOCATIONS & DELIVERIES**



## COVERAGE

Complete primary series, all sources, as of October 04, 2022

## **HIGH-RISK**

Cumulative total, to date (October 10, 2022)

Vaccine Products	Allocation*	Shipped
Pfizer-BioNTech	657m	495m
AstraZeneca	290m	288m
۲ <u>%</u> ۲	286m	254m
Covishield (SII/AZ	.) 295m	290m
Moderna	196m	186m
Sinovac	133m	118m
Sinopharm	115m	114m
Pfizer-BioNTech Pediatric	84m	28m
Novavax	3.3m	1.0m

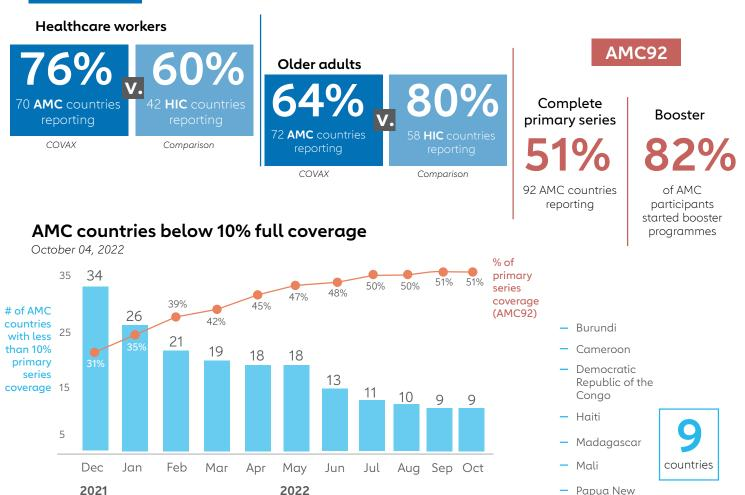
\* Allocation after any adjustment

## **RESOURCE:** Steps from Allocation to Arrival

Guinea

Senegal

Yemen



**RESOURCE:** List of countries targeted for support by the Joint COVID-19 Vaccine Delivery Partnership

# **COVAX DATA BRIEF**

October 11, 2022



# **COVERAGE (CONT.)**

Cumulative for all sources as of October 04, 2022 and for COVAX deliveries as of October 10, 2022

		1	ALL SOUF	RCES	
	% coverage (1 dose)	% coverage (2 doses)	% coverage (booster)	No. (%) of countries at 20% coverage (1 dose)	No. (%) of countries at 20% coverage (2 doses)
Global	69%	63%		207 (88%)	201 (86%)
AMC92	58%	51%	16%*	72 (78%)	68 (74%)
UMICs	81%	76%		54 (96%)	52 (93%)
HICs	81%	75%		69 (96%)	69 (96%)
AMC91	49%	41%		71 (78%)	67 (74%)
LICs	23%	19%		13 (48%)	12 (44%)
LMICs	65%	58%		49 (89%)	46 (84%)

### **COVAX DELIVERIES**

_	% supply-based coverage (2 doses)	No. (%) of countries at 20% coverage (2 doses)	% of deliveries from COVAX
	27%	59 (69%)	44%
	22%	16 (59%)	75%
	20%	32 (64%)	39%*

\*calculating booster coverage at the aggregate level only includes those AMC countries in the denominator that are currently reporting booster dose administration. There are 75 AMC countries reporting booster uptake as of this reporting period.

\* This percentage for LMICs excludes India (AMC91). The % of deliveries from COVAX is reported from October 05, 2022. Supply-based coverage (i.e. if all doses used for 2 dose coverage, how

many fully vaccinated).

## **COVAX** supply

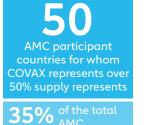


Last update October 10, 2022

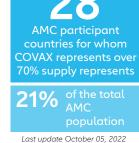
\*Using current AMC participants (89) as a denominator / excluding Burundi, Eritrea and Marshall Islands who are eligible but have not ioined



Last update October 05, 2022



Last update October 05, 2022



10

119m **EURO** 514m 6 **EMRO** 11 3,106m **SEARO** 55m PAHO 10 411m 491m **AFRO WPRO** 40 15



**ADMINISTRATION -**

## AMC countries, all sources

Cumulative as of October 04, 2022

Total doses administered\*

4.70bn

Percentage of delivered doses utilised (October 06, 2022)

Percentage above is the median among AMCs. Note, given in-country stock and expected wastage, utilisation rate is unlikely to ever reach 100%.

# COVAX DATA BRIEF

October 11, 2022

# **ABSORPTION-AMC** countries, all sources

Median average 4-wk daily vaccination rate (% pop/day) as of October 06, 2022





Covovax (SII/NVX)

In progress

T&I

Moderna

Novavax

Clover

## **COVAX DELIVERY SUPPORT**

COVID funds committed by Gavi\*

# USD >800M

September 26, 2022

### October 10, 2022

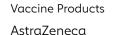
82	Regions	# of countries
No. of	AFRO	39
countries that	EMRO	10
have received	PAHO	10
CDS/delivery	WPRO	10
funding	SEARO	8
	EURO	5

# COVAX PORTFOLIO

Ocotber 11, 2022

Status of advance purchase agreements (APAs)

Nearing completion





Completed

Donations

October 10, 2022

Total donations

Enumeration of total doses

donated may be subject to change given evolving methodology.



### **Current expiries**

Above-country expiries through COVAX APAs, current as % of available volumes

## Donations

Donation volume, by product (October 10, 2022)

<b>36%</b> Pfizer-BioNTech	<b>28%</b> لھر	
<b>15%</b> Moderna	<b>21%</b> AstraZeneca	

This COVAX data brief is produced by Gavi, the Vaccine Alliance's Office of the COVAX Facility, based on data from CEPI, WHO, and UNICEF. Coverage Equity graphic data source: WHO COVID-19 Dashboard



CFPI

unicef 🚱

Gavi 🕼

World Health Organization

