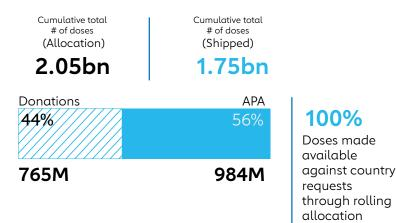
# COVAX DATA BRIEF

September 23, 2022



# **ALLOCATIONS & DELIVERIES**



## COVERAGE

Complete primary series, all sources, as of September 22, 2022

### **HIGH-RISK**

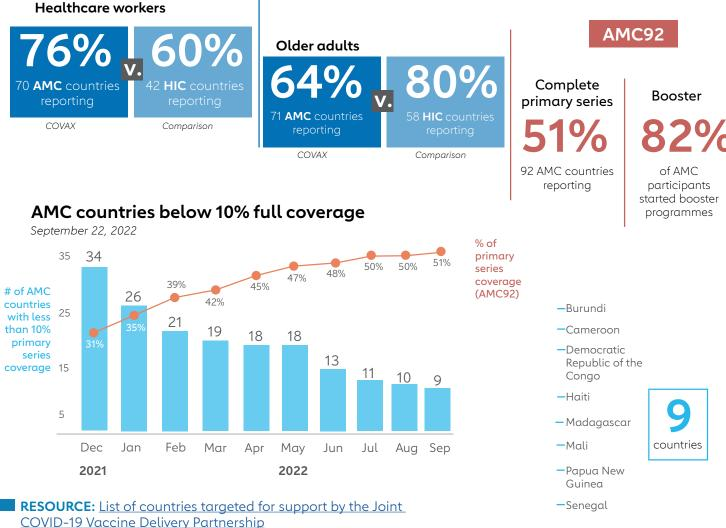
Cumulative total, to date (September 22, 2022)

Vaccine Products	Allocation*	Shipped
Pfizer-BioNTech	665m	490m
AstraZeneca	290m	288m
ાજા	276m	247m
Covishield (SII/A	Z) 295m	280m
Moderna	196m	186m
Sinovac	133m	118m
Sinopharm	116m	114m
Pfizer-BioNTech Pediatric	76m	25m
Novavax	3.3m	0.5m

\* Allocation after any adjustment

#### **RESOURCE:** Steps from Allocation to Arrival

-Yemen



100%

process

# **COVAX DATA BRIEF**

September 23, 2022



# COVERAGE (CONT.)

Cumulative for all sources as of September 20, 2022 and for COVAX deliveries as of September 22, 2022

	ALL SOURCES				
	% coverage (1 dose)	% coverage (2 doses)	% coverage (booster)	No. (%) of countries at 20% coverage (1 dose)	No. (%) of countries at 20% coverage (2 doses)
Global	69%	63%		207 (88%)	199 (85%)
AMC92	57%	51%	15%*	72 (78%)	66 (72%)
UMICs	80%	76%		54 (96%)	52 (93%)
HICs	81%	75%		69 (96%)	69 (96%)
AMC91	48%	41%		71 (78%)	65 (71%)
LICs	22%	18%		13 (48%)	10 (37%)
LMICs	65%	58%		49 (89%)	46 (84%)

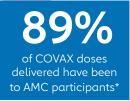
### **COVAX DELIVERIES**

 % supply-based coverage (2 doses)	No. (%) of countries at 20% coverage (2 doses)	% of deliveries from COVAX
27%	57 (66%)	43%
21%	15 (56%)	75%
20%	31 (62%)	39%*

\*calculating booster coverage at the aggregate level only includes those AMC countries in the denominator that are currently reporting booster dose administration. There are 74 AMC countries reporting booster uptake as of this reporting period.

\* This percentage for LMICs excludes India (AMC91). The % of deliveries from COVAX is reported from August 30, 2022. Supply-based coverage (i.e. if all doses used for 2 dose coverage, how many fully vaccinated).

#### COVAX supply



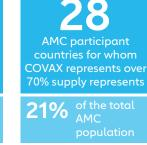
Last update September 22, 2022

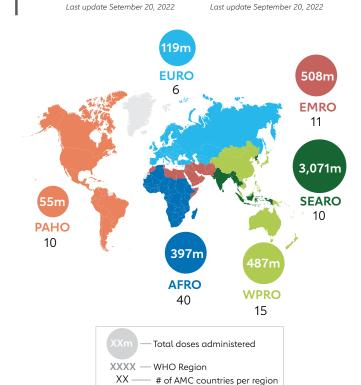
\*Using current AMC participants (89) as a denominator / excluding Burundi, Eritrea and Marshall Islands who are eligible but have not joined



Last update September 22, 2022

49 AMC participant countries for whom COVAX represents over 50% supply represents 34% of the total AMC





Last update Setember 20, 2022

## **ADMINISTRATION -**

AMC countries, all sources

Cumulative as of September 20, 2022

Total doses administered\*

4.64bn

Percentage of delivered doses utilised (September 22, 2022)

## 76%

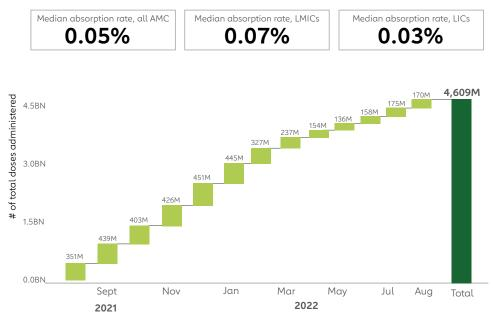
Percentage above is the median among AMCs. Note, given in-country stock and expected wastage, utilisation rate is unlikely to ever reach 100%.

# **COVAX DATA BRIEF** September 23, 2022



## **ABSORPTION**- AMC countries, all sources

Median average 4-wk daily vaccination rate (% pop/day) as of September 22, 2022



## **COVAX DELIVERY SUPPORT**

COVID funds committed by Gavi\*

# USD >800M

September 26, 2022

#### September 20, 2022

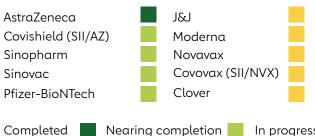
82	Regions	# of countries
No. of	AFRO	39
countries that	EMRO	10
have received	PAHO	10
CDS/delivery	WPRO	10
funding	SEARO	8
	EURO	5

## COVAX PORTFOLIO

September 22, 2022

Status of advance purchase agreements (APAs)

Vaccine Products



Donations September 22, 2022

Total donations

Enumeration of total doses donated may be subject to change given evolving methodology.



# donor countries\* The number of

donor countries for whom shipments have been received by the recipient # recipient countries country

110

#### **Current expiries**



#### Donation volume, by product (September 22, 2022)

<b>35%</b>	<b>28%</b>
Pfizer-BioNTech	لھر
<b>15%</b>	<b>21%</b>
Moderna	AstraZeneca

This COVAX data brief is produced by Gavi, the Vaccine Alliance's Office of the COVAX Facility, based on data from CEPI, WHO, and UNICEF. Coverage Equity graphic data source: WHO COVID-19 Dashboard



CEPI

unicef

Gavi

World Health Organization