# COVAX DATA BRIEF

April 12, 2023



### SUPPLY

### **CUMULATIVE TOTAL NUMBER OF DOSES**

**1.98**BN Allocation

**Shipped** 

**53**% **1,037m** APA 911m donations

#### **COVAX SUPPLY**

of COVAX doses delivered have been to AMC participants

Last update: April 03, 2023

of AMC participants for whom COVAX represents

51 countries representing 55% of total AMC91 population

Last update: March 30, 2023

over 50% supply

of supply in LICs are COVAX doses Last update: March 30, 2023

of AMC participants for whom COVAX represents over 70% supply

27 countries representing 29% of the total AMC91 population

**1.95**BN

Last update: March 30, 2023

CUMULATIVE TOTAL				
accine products	Allocation*	Shipped	No. countries	
Pfizer-BioNTech	546m	544m	112	
Covishield (SII/AZ)	292m	292m	49	
J&J	308m	300m	68	
AstraZeneca	288m	288m	127	
Moderna	189m	187m	43	
Sinovac	133m	118m	21	
Sinopharm	115m	115m	34	
Pfizer-BioNTech Pediatric	81m	81m	31	
Pfizer-BioNTech VCV	22m	21m	18	
Novavax	2.3m	1.3m	1	

To date: April 12, 2023 \* Allocation after any adjustment

## **DEMAND**



of doses have been offered (in terms of volume) against completed country requests through rolling allocation process



200-300<sub>M</sub> Current estimated 2023 demand

forecast via COVAX participants

Last update: April 12, 2023



## COVERAGE

Last update: April 03, 2023

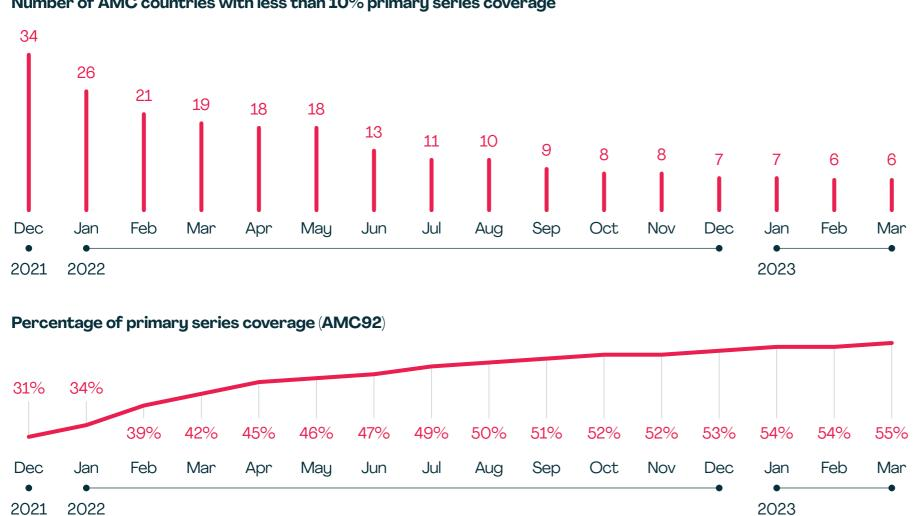
List of countries targeted for support by the

Joint COVID-19 Vaccine Delivery Partnership:

### TRACKING LOWER-INCOME COUNTRIES' PROGRESS

Resource 7

Number of AMC countries with less than 10% primary series coverage



AMC countries with less than 10% primary series coverage Burundi Haiti Madagascar Papua New Guinea Senegal Yemen

	% coverage (1 dose)	% coverage (2 doses)	% coverage HCWs (2 doses)*	% coverage older adults (2 Doses)*	% with booster programmes	% booster coverage	% of deliveries from COVAX
Global	71%	66%	89%	82%	89%	31%	12%
AMC92	61%	55%	82%	69%	85%	16%	30%
AMC91	54%	47%	74%	57%	85%	16%	44%**
LICs	30%	26%	<b>52</b> %	34%	70%	3%	74%
LMICs	68%	61%	89%	76%	89%	19%	38%**
UMICs	81%	77%	92%	86%	93%	46%	3%
HICs	81%	<b>75</b> %	89%	92%	94%	49%	0%

Cumulative for all sources as of March 28, 2023.

#### **High risk** booster coverage

AMC older adults booster

> AMC HCWs booster

### **ADMINISTRATION**

### AMC COUNTRIES, ALL SOURCES

**5.0**BN Total doses administered Cumulative as of: March 28, 2023

Last update: March 31, 2023

% delivered doses utilised



Percentage above is the median among AMCs. Note, given in-country stock and expected wastage, utilisation rate is unlikely to ever reach 100%.



**COVAX DELIVERY SUPPORT** 



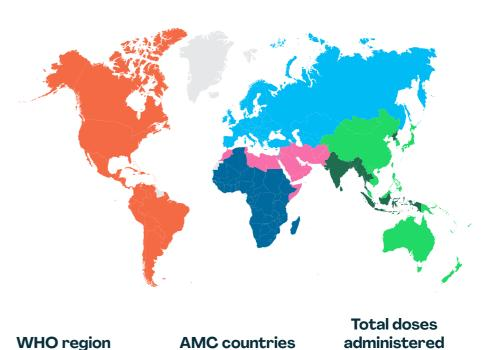
US\$ 1.06BN **COVID** funds committed by Gavi

Last update: March 31, 2023

**AMCs** have received

approval for COVID-19 delivery funding Last update: April 03, 2023

Funding goes beyond EA+NBF+CD3 and includes additional funding streams



SEARO	10	3,179m
EMRO	11	583m
AFRO	40	536m
WPRO	15	509m
• EURO	6	133m
PAHO	10	61m

# COVAX PORTFOLIO ADVANCE PURCHASE AGREEMENTS (APAS)

Status of advance purchase agreements AstraZeneca Moderna Clover Novavax Covishield (SII/AZ) Pfizer-BioNTech Covovax (SII/NVX) Sinopharm J&J Sinovac In progress Nearing Completion Completed Last update: April 03, 2023

Above-country expiries through **COVAX APAs,** 

current as % of

donation volume, by product


available volumes

**Current expiries** 

COVAX PORTFOLIO DONATIONS

Last update: April 03 2023

AMC price per dose (US\$)	Covid Vaccine			
Supplier Name	2021	2022	2023	
Beijing Institute of Biological Products Co (China)	\$5.50	\$5.50		
Sinovac Life Sciences Co. (China)	*	*		
Janssen Pharmaceutica NV (Belgium)	\$7.50	\$7.50	\$7.50	
Pfizer Overseas LLC (USA)	*	*	*	
AstraZeneca (UK)	\$4.00	\$4.00		
Moderna Switzerland GMbH	\$10.00	\$7.00		
Novavax, Inc. (USA)	*	*		
Serum Life Sciences, multiple products (UK)	\$3.00	\$3.00		
Supplier has not agreed to the publication of prices. ast update: April 03, 2023				
full UNICEF COVID-19 vaccine price data: Resource 7				



Last update: April 12, 2023 Enumeration of total doses donated may be subject to change given evolving methodology.

Donation volume, by product

donor countries Last update: April 03, 2023

The number of donor countries for whom shipments have been received by the recipient country.



recipient countries Last update: April 03, 2023



Pfizer-BioNTech 43% J&J 27% **AstraZeneca 18**% **13**% Moderna Last update: April 12, 2023



This COVAX data brief is produced by Gavi, the Vaccine Alliance's Office of the COVAX Facility, based on data from CEPI, WHO, and UNICEF. Coverage Equity graphic data source:

WHO COVID-19 Dashboard 🗷







