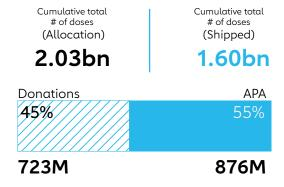
COVAX DATA BRIEF

August 8, 2022

ALLOCATIONS & DELIVERIES



Cumulative total, to date (08/08/2022)

Vaccine Products	Allocation*	Shipped
Pfizer-BioNTech	658m	468m
AstraZeneca	291m	288m
J&J	267m	230m
Moderna	196m	186m
Covishield (SII/AZ	Z) 285m	185m
Sinovac	136m	118m
Sinopharm	116m	114m
Pfizer-BioNTech Pediatric	75m	9.6m
Novavax	2.8m	0.5m

^{*} Allocation after any adjustment

COVERAGE

Complete primary series, all sources, as of August 4, 2022

HIGH-RISK



COVAX Comparison



AMC92

Complete primary series

RESOURCE: Steps from Allocation to Arrival

49%

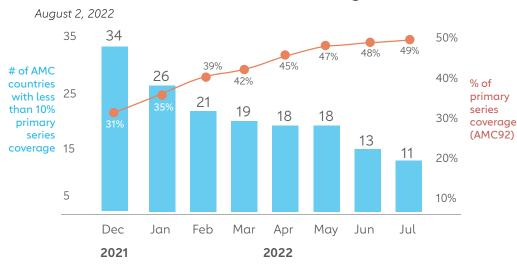
92 AMC countries reporting

Booster

80%

of AMC participants started booster programmes

AMC countries below 10% full coverage



- Burundi - Mali
- Burkina Faso - Malawi
- Cameroon - Papua New Guinea
- Democratic Republic of the Congo - Yemen

Madagascar

11 countries

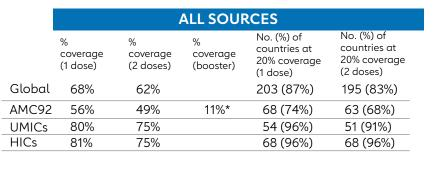
RESOURCE: List of countries targeted for support by the Joint COVID-19 Vaccine Delivery Partnership

COVAX DATA BRIEF

August 8, 2022

COVERAGE (CONT.)

Cumulative for all sources as of August 2, 2022 and for COVAX deliveries as of August 8, 2022.



AMC91	47%	40%	67 (74%)	62 (68%)
LICs	21%	17%	10 (37%)	8 (30%)
LMICs	64%	56%	48 (87%)	45 (82%)

^{*}calculating booster coverage at the aggregate level only includes those AMC countries in the denominator that are currently reporting booster dose administration. There are 74 AMC countries reporting booster uptake as of this reporting period (August 2, 2022)

WORLD OF BOTEON

COVAX DELIVERIES

% supply-based coverage (2 doses)	No. (%) of countries at 20% coverage (2 doses)	% of deliveries from COVAX
26%	54 (63%)	43%
20%	13 (48%)	75%
18%	30 (60%)	39%*

^{*} This percentage for LMICs excludes India.
The % of deliveries from COVAX is reported from August 2, 2022.
Supply-based coverage (i.e. if all doses used for 2 dose coverage, how many fully vaccinated). AMC91 excludes India

COVAX supply

88%
of COVAX doses
delivered have been
to AMC participants*

Last update August 8, 2022

*Using current AMC participants (89) as a denominator / excluding Burundi, Eritrea and Marshall Islands who are eligible but have not joined 75% of supply in LICs are COVAX doses

Last update August 8, 2022

AMC participant countries for whom COVAX represents over 50% supply represents

34% of the total AMC

Last update August 2, 2022

30

AMC participant countries for whom COVAX represents over 70% supply represents

24% of the total AMC population

Last update August 2, 2022

ADMINISTRATION – AMC countries, all sources

Cumulative as of August 2, 2022

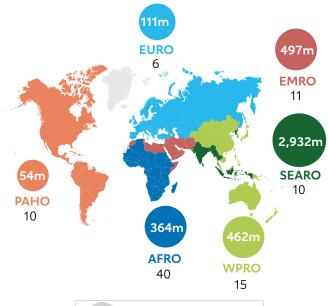
Total doses administered*

4.42bn

Percentage of delivered doses utilised (August 4, 2022)

77%

Percentage above is the median among AMCs. Note, given in-country stock and expected wastage, utilisation rate is unlikely to ever reach 100%.



XXXX — Total doses administered

XXXX — WHO Region

XX — # of AMC countries per region

Last update August 2, 2022

COVAX DATA BRIEF

August 8, 2022



ABSORPTION- AMC countries, all sources

Median average 4-wk daily vaccination rate (% pop/day) as of August 4, 2022

Median absorption rate, all AMC Median absorption rate, LMICs Median absorption rate, LICs 0.09% 0.06% 0.12%



COVAX DELIVERY SUPPORT

COVID funds committed by Gavi*

SD 884M

July 20, 2022

Channeled via partners (incl. WHO & UNICEF)

216M



668M

Direct to countries

July 21, 2022

83	Regions	# of countries
No. of countries that have received CDS/delivery funding	AFRO	39
	EMRO	10
	PAHO	10
	WPRO	10
	SEARO	9
	FLIRO	5

COVAX PORTFOLIO

July 29, 2022

Status of advance purchase agreements (APAs)

Vaccine Products AstraZeneca L&L Covishield (SII/AZ) Moderna Sinopharm Novavax Sinovac Covovax (SII/NVX) Pfizer-BioNTech Clover

Nearing completion

Current expiries

Above-country expiries through COVAX APAs, current as % of available volumes

Donations

Completed

August 8, 2022

Total donations

Enumeration of total doses donated may be subject to change given evolving methodology.

donor countries*

recipient countries

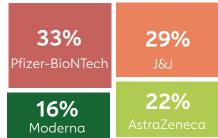
* The number of donor countries for whom shipments have been received by the recipient country

In progress

109

Donations

Donation volume, by product (August 8, 2022)



This COVAX data brief is produced by Gavi, the Vaccine Alliance's Office of the COVAX Facility, based on data from CEPI, WHO, and UNICEF. Coverage Equity graphic data source: WHO COVID-19 Dashboard









